The Secretary General's
Annual Report 2016

Jenn Stattenberg

#SGReport

## **4 Multinational Battlegroups**

**ESTONIA:** 

United Kingdom
Denmark (as of 2018)

France

LITHUANIA:

Germany Belgium

Croatia (as of 2018)

France (as of 2018)

Luxembourg

The Netherlands

Norway

LATVIA:

Canada Albania

Italy

**Poland** 

Slovenia

Spain

**POLAND:** 

**United States** 

Romania

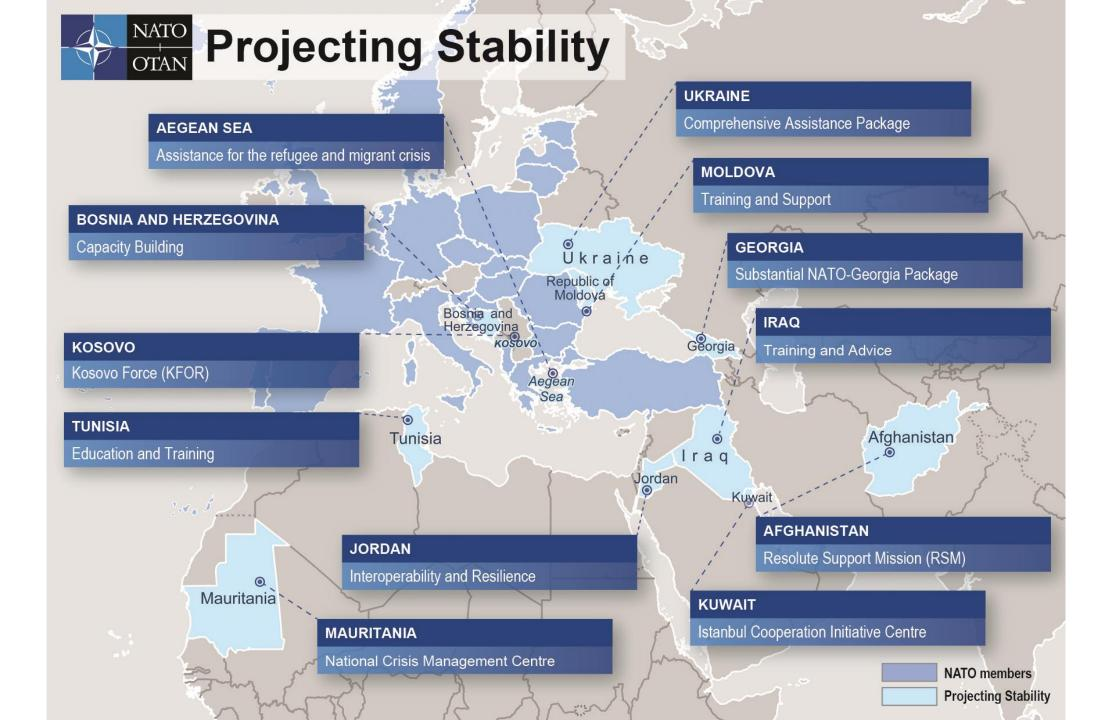
**United Kingdom** 

Framework Nation
Contributing Nation
Valid as of 15 February 2017

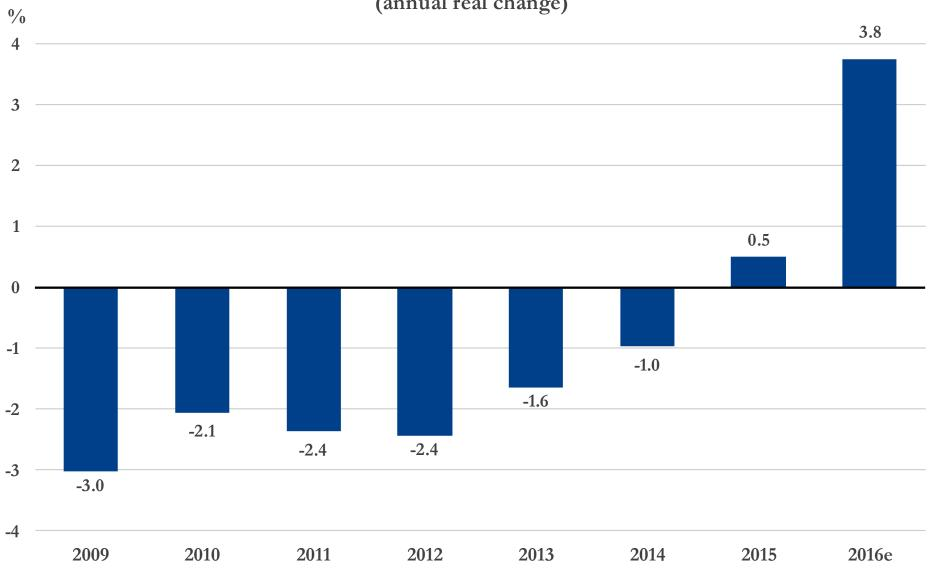




**NATO Enhanced Forward Presence** 



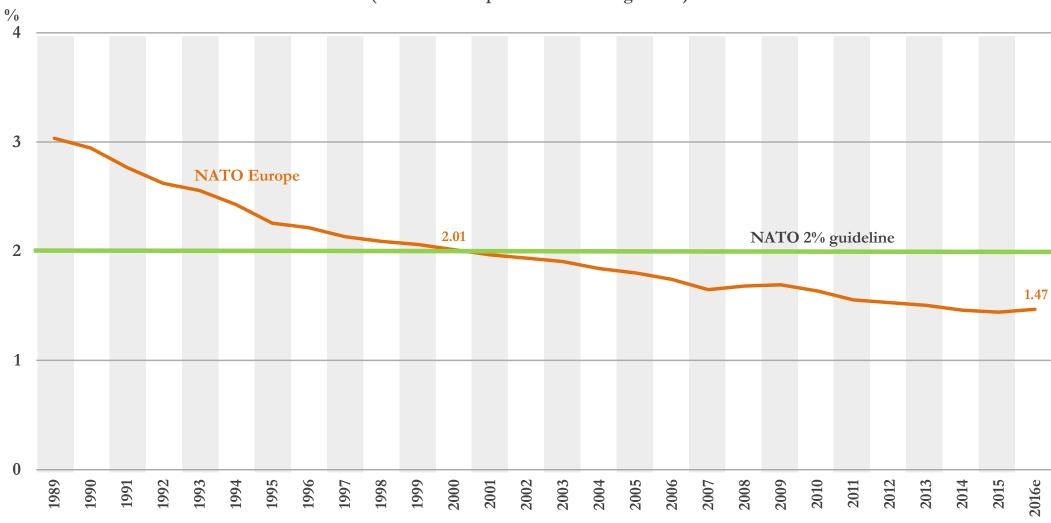
## NATO Europe and Canada - defence expenditure (annual real change)



Notes: Based on 2010 prices and exchange rates. Figures for 2016 are estimates.

## Defence expenditure as a share of GDP (%)

(based on 2010 prices and exchange rates)



Notes: Includes enlargements which took place in: 1999 (3 Allies), 2004 (7 Allies) and 2009 (2 Allies).